

# Centre for Human Palaeoecology

Department of Archaeology The King's Manor, York YO1 7EP

# Reports from the Centre for Human Palaeoecology, University of York

Report 2003/07

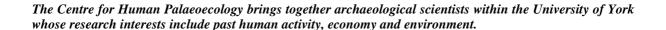
Zooarchaeological analysis from the Scotland's First Settlers Project (including Sea Loch Survey) 2002 season

by

Rachel L. Parks

25<sup>th</sup> November 2003





Disclaimer: this report is one of a series produced by staff and colleagues of the Centre for Human Palaeoecology, based in the Department of Archaeology, University of York. It contains material that may eventually be intended for publication and, as such, may represent only an interim statement. When quoting this report, please refer to it in this way:

Postlethwaite, A.C. and Mudge, B.E. (2003). Technical Report: Plant and animal remains from a muddy hole somewhere in Yorkshire. *Reports from the Centre for Human Palaeoecology, University of York* 2003/03, 6pp. + 10 pp. Appendix.

Please address all non-academic enquiries concerning these reports to the Centre for Human Palaeoecology, Department of Archaeology, University of York, The King's Manor, York YO1 7EP (e-mail: biol38@york.ac.uk).

#### Introduction

This report presents an analysis of mammal, bird and fish bone from the 2002 fieldwork season undertaken by the Scotland's First Settlers Project (SFS), incorporating the Sea Loch Survey (SLS). Bone was recovered from three test-pitted sites, one from the Island of Rona (SFS17) and two from the Sea Loch survey along Loch Carron and Loch Torridon (SFS10 and SFS171) (Hardy and Wickham-Jones 2002). Dating information was not available at the time of analysis, therefore any conclusions drawn are preliminary.

#### **Recovery and methods**

Recovery methods followed those outlined in Finlayson, Hardy and Wickham-Jones 1999:11. With the exception of SFS171 all samples were wet sieved to 1mm and the 2mm and 4mm fractions retained. Due to its remote location, a 50% sample of excavated material from Meahll na h Airde 2 (SFS171) was dry sieved at the site using a 300m sieve (Hardy and Wickham-Jones 2002:18).

Recording followed the York protocol (Harland *et al* 2003), which uses a system of quantification codes (QC) to distinguish between diagnostic and non-diagnostic elements. Under the York system, 17 diagnostic (QC1) mammal bone elements are routinely recorded in detail, including species, texture, weight and element completeness. The surface texture information is then used as a proxy guide to bone preservation. Elements with special interest such as antler are recorded fully as QC4 elements. All other elements are listed as QC0. For the bird bone follows 8 QC1 elements recorded in full.

Eighteen diagnostic (QC1) fish bone elements are routinely recorded in detail with an estimation of fish size also given. Vertebrae (QC2 elements) are identified to species or family level (as possible) and all other (QC0) elements are recorded as unidentified. Gadidae vertebrae are further identified to eight groups, according to their place along the vertebral column (as defined in Barrett 1997). All bone fragments from all classes were counted and weighed.

An additional note is required with regarding the small mammal identification. Identification to species is difficult and given the absence of pelves, was only attempted on cranial elements.

Metrical data for mammal and bird from all sites is given in table x.3 and in table x.4 for fish.

#### **SFS 17 Church Cave, Rona (NG 6270 5696)**

Bone was recovered from two test pits within the cave; test pit 1 was located in front of the church pews and test pit 2 in the shell midden at the rear of the cave (Hardy and Wickham-Jones 2002:11).

#### **Preservation**

A total of 153 bones weighing 238.37g were recovered from test pit 1, and 3524 bones weighing 2130.53g from test pit 2. A subset of 19 diagnostic elements (QC1) were analysed in detail from test pit 1 and 229 QC1 elements from test pit 2. Based on the texture of the small sample of QC1 elements from test pit 1, preservation of the mammal bone is generally fair and fish bone is fair to good (table 17.1). Preservation of the mammal, bird and fish QC1 elements from test pit 2 is generally fair to good (table 17.2).

#### Taxonomic abundance

Five contexts from test pit 1 were excavated (Hardy and Wickham-Jones 2002:11), bone was recovered from four of these. Eighty-four specimens of mammal bone, 1 specimen of bird bone and 68 of fish bone were recorded (table 17.3). Table 17.3 shows that the majority of bone analysed came from contexts 02, 03 and 04. Both domestic, (sheep and pig) and wild (otter and deer) mammalian taxa are sparsely represented in test pit 1. Only one unidentified specimen of bird bone was recovered from test pit 1, in context 02. The majority of the fish remains from test pit 1 are found in context 04 and are dominated by species belonging to the cod family (gadidae). The salmon, sea bream, and gurnard families are also represented (table 17.3).

Five contexts were also excavated from test pit 02 (Hardy and Wickham-Jones 2002:11); bone was recovered from the upper three, the majority from context 02. All contexts contained both domestic (sheep, cattle, pig) and wild (red deer, deer family, seal, otter) mammalian taxa, with a combined NISP of 1173 (table 17.4). Small mammal remains of watervole, a species of vole and a species of rat were also recorded from test pit 2. A small amount of bird bone (NISP of 28) was recovered. The only diagnostic elements were single specimens of woodcock and either razorbill or guillemot (table 17.4). Fish bone was recovered from contexts 01 and 02 (NISP of 2322), the majority from context 02. As in test pit 01, gadid species, predominately Saithe, dominate the fish assemblage. Other cod family species include Pollack, Cod, Haddock and Ling. Atlantic herring, mackerel and species from the wrasse, salmon, scorpion fish and plaice family were also recorded. The only amphibian specimen from SFS17, a toad (*Bufo sp.*) trunk vertebrae, was recorded in test pit 2 context 02.

### **Element representation**

For the mammal and bird bone it is hard to comment on element representation due to the small number of QC1 elements. In test pit 1, especially when divided by context, species are represented by single QC1 elements only (table 17.5).

The sample sizes of mammal and bird bone in test pit 2 are also too small to make any meaningful comment on element representation. The fish bone provides a larger sample. Figure 17.1 below shows the combined cod family diagnostic elements and vertebrae from contexts 01 and 02. From both contexts the majority of elements are vertebrae, however, there are differences in the element distribution. Context 01 has relatively fewer appendicular elements than context 02 but this could be a reflection of sample size rather than a real difference in fish processing.

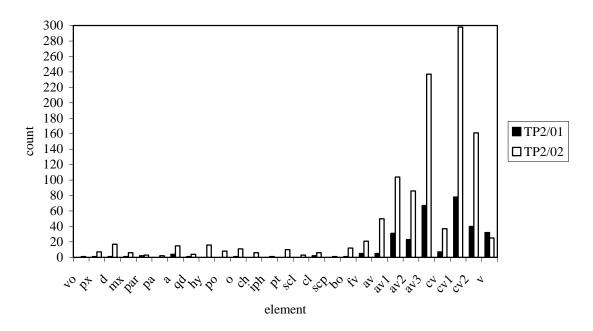


Figure 17.1 Combined cod family QC1 and QC2 element distribution (for element codes see Appendix C)

#### Pre-adult bone and fish size

One specimen of juvenile bird bone was recorded from test pit 1, context 02. The majority of juvenile bone was from the limbs of medium to large mammals. Unfortunately no butchery data is recorded from these specimens but presumably they are the result of human consumption. The seal tibia and metapodial are probably from adult individuals as the epiphyses fuse relatively late (Ericson and Storå 1999).

The majority of the fish QC1 elements are from fish of medium size (c.30-50 cm estimated total length), but there are also specimens from large and small fish. Although there are a range of sizes the emphasis on the medium-sized fish suggests that most of the fishing was carried out beyond the shore zone.

#### **Bone modification**

Bone modification was only recorded from test pit 2. Two of the mammal bones had evidence of carnivore gnawing (table x.1) and three gadid fish bones were crushed, although there was no sign of this being due to ingestion. Butchery evidence was also only recorded from test pit 2. Table x.2 describes the evidence recorded, which was mostly cut and chop marks on mammal limb elements. The cut marks on two otter phalanges, shown in figure 17.2 below, are of particular interest as the fine parallel marks are consistent with skinning.

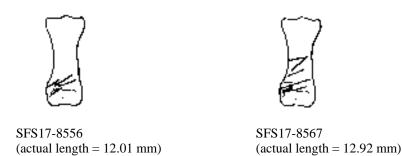


Figure 17.2 Skinnning marks on otter phalanges (as described in table x.2) drawn by the author

#### **Discussion**

Given the usage of the site as the island church into the 20<sup>th</sup> century (Hardy and Wickham-Jones 2002:11) it is difficult to ascertain whether the bone assemblages are related solely to this, or to an alternative and perhaps also earlier use. Certainly the fish bone assemblage from test pit 2, in the midden, implies the processing or consumption of fish at the site.

#### SFS 10 Allt na Uamha (NG 7679 6490)

Mammal and fish bone was recovered from a test pit and additional shovel pit dug in the large shell midden in front of this boulder shelter (Hardy and Wickham-Jones 2002:18).

#### **Preservation**

A total of 126 bones weighing 261.03g were recovered from the test pit, and 205 bones weighing 241.15g from the shovel pit. A subset of 10 diagnostic elements (QC1) were analysed in detail from the test pit and 10 QC1 elements from the shovel pit. Unfortunately, the sample sizes from the test and shovel pit are too small to make any meaningful comment on bone preservation (table 10.1).

#### Taxonomic abundance

Mammal bone (NISP of 109) was recovered from four of the excavated contexts from the test pit; identified species were cattle and red deer. Specimens of medium sized mammal and small mammal were also recorded. A small amount of fish bone (NISP of 17) was recovered from contexts 01, 03 and 04. This included single specimens of cod, either cod, saithe or Pollack, and a member of the cod family (table 10.2).

Whilst 170 mammal bone fragments were recovered from the shovel pit, diagnostic mammal elements of sheep, a member of the deer family and a medium sized mammal were recorded. Slightly more fish bone was recovered from the shovel pit than the test pit (NISP of 35); species recorded were cod, either cod, saithe or pollack, atlantic herring and members of the cod, wrasse and plaice families (table 10.2).

#### **Element representation**

With such small sample sizes interpretation is problematic and is not attempted beyond table 10.3, which shows the element representation for the identified mammal and fish bone.

#### Pre-adult bone and fish size

The small sample sizes also make interpretation of age and size difficult, beyond stating that some elements from juvenile mammals were present at the site (table 10.4) and that a range of fish sizes are represented (table 10.5).

#### **Bone modification**

Root etching was noted on three unidentified mammal bone fragments and carnivore gnawing on one unidentified mammal fragment (table x.1). Chop marks were recorded on one unidentified mammal fragment and one cattle radius, cut marks were also noted on one unidentified mammal fragment (table x.2).

#### **Discussion**

From the limited butchery evidence available from Allt na Uamha it is probably that some mammal processing or consumption took place at the site. Likewise, the range in fish size rules out the fish being derived from otter spraint deposits. Despite the presence of lithics at the site, suggesting an early prehistoric presence, the remains of domestic cattle suggest that this activity was no earlier than the introduction of this species to Britain, traditionally associated with the Neolithic.

#### SFS 171 Meall na h Airde 2 (NG 8269 3629)

Mammal, fish and one bird bone was recovered from two contexts from a test pit dug into the midden remains at the back of the sea cave. Context 02 was a layer of loose stones, and when excavated the upper context, context 01, was noted running through the voids of this layer (Hardy and Wickham-Jones 2002:18). That the majority of the bone from the site is from context 01, (only three unidentifiable fragments are recorded from context 02) is consistent with this interpretation. For this reason context 01 and 02 are combined in the following analysis.

#### **Preservation**

A total of 100 bones weighing 28.91g were recovered from the test pit; a subset of 22, mostly fish, diagnostic elements (QC1) were analysed in detail. The surface texture of these elements is used as a proxy guide to preservation. Due to the small sample sizes only the preservation of the fish bone, which is generally fair, can be commented on (table 171.1).

#### **Taxonomic abundance**

From a NISP of 28 only three diagnostic elements all of field vole were recorded from the site. Of the fish bones (NISP of 71), thirty-two were identifiable to species; these included cod, saithe, haddock, conger eel and species from the cod and plaice families (table 171.2).

### **Element representation**

The small sample size of the assemblage unfortunately prevents any meaningful comment on the distribution of elements beyond listing them in table 171.3

#### Pre-adult bone and fish size

No juvenile mammal or bird remains were recorded from SFS171.

The large fish sizes of gadid species represented (table 171.4) suggests that a method of deep water fishing was used.

#### **Discussion**

Based on the lack of any identifiable mammal bone at Meall na h Airde 2, other than the field vole cranial elements and the small fish bone assemblage, it does not seem unreasonable that the site was used for limited fishing only. It is possible, as the presence of lithics suggest, that the site is early prehistoric in date. Equally, however, the large sizes of fish caught are consistent with both a prehistoric and historic date.

### SFS 17 data tables

York system texture	Description	mammal	bird	fish
Excellent	Majority of surface fresh or even slightly			
	glossy; very localised flaky or powdery patches			
Good	Lacks fresh appearance but solid; very localised flaky or powdery patches	1		4
Fair	Surface solid in some places, but flaky or powdery on up to 49% of specimen	3	1	9
Poor	Surface flaky or powdery over 50% of specimen	1		
Total		5	1	13

Table 17.1. Texture of QC1 elements from SFS17 test pit 1 (all contexts)

York system texture	Description	mammal	bird	fish
Excellent	Majority of surface fresh or even slightly glossy; very localised flaky or powdery patches	2		5
Good	Lacks fresh appearance but solid; very localised flaky or powdery patches	31	5	59
Fair	Surface solid in some places, but flaky or powdery on up to 49% of specimen	30	2	84
Poor	Surface flaky or powdery over 50% of specimen	1		10
Total		64	7	158

Table 17.2 Texture of QC1 elements from SFS17 test pit 2 (all contexts)

Taxon / Context	01	02	03	04	Total
Mammal					
Sheep Pig Deer family Otter Small mammal	1	1		1	1 1 1 1
Total QC1	1	2		2	5
Total QC0		19	11	49	79
Total mammal	1	21	11	51	84
Bird					
QC0		1			1
Total bird		1			1
Fish					1
Saithe Pollack Saithe/Pollack Cod/Saithe/Pollack Cod family Salmon family Sea bream family		1	2	14 1 4 3 6 4 2	16 1 4 3 8 4 2
Gurnard family Unidentified fish			2	1	1 2
Total QC1 and QC2		1	5	35	41
Total QC0 QC4			2	25	27
Total fish		1	7	60	68
Total NISP	1	23	18	111	153

Table 17.3 Number of identified specimens (NISP) from SFS17 test pit 1

Taxon / Context	01	02	03	Total
Mammal				
Sheep		6	3	9
Sheep/goat	2	O .	1	3
Cow	1	2	1	4
Pig		1	1	2
Red deer	2	4	1	7
Deer family		4		4
Seal sp.	1	1	1	3
Otter		1		1
Watervole	1	3		4
Vole sp.		2		2
Rat sp.		1		1
Small mammal		8	1	9
Medium mammal 2			1	1
Medium mammal1		4	1	5
Large mammal		4	1	5
Unidentified mammal	2		2	4
Total QC1	9	41	14	64
Dog		present		
Total QC0	124	903	82	1109
Total mammal	133	944	96	1173
Bird				
Razorbill/Guillemot		1		1
Woodcock		1		1
Unidentified bird	1	4		5
cindentified bird	1	•		3
Total QC1	1	6		7
Total QC0	2	18	1	21
Total bird	3	24	1	28
Fish				
Saithe	117	598		715
Pollack		15		15
Saithe/Pollack	39	68		107
Cod		5		5
Cod/Saithe/Pollack	43	231		274
Haddock		1		1
Haddock?		1		1

Ling		1		1
Rockling sp.		1		1
Atlantic herring	6	26		32
Atlantic mackerel		1		1
Conger eel		4		4
Cod family	103	227		330
Wrasse family	1	11		12
Salmon family		3		3
Scorpion fish family	1			1
Unidentified fish	42	1		43
Total QC 1 and QC 2	352	1194		1546
Plaice		present		
Plaice family		present		
y		F		
Total QC4 and QC0	73	703		776
Total fish	425	1897		2322
Amphibian				
Toad sp.		present		
Total QC0		1		
Total amphibian		1		1
Total NISP	561	2866	97	3524

Table 17.4. Number of identified specimens (NISP) from test pit

Taxon	Element	01	02	03	04	Total
Mammal						
Sheep	humerus		1			1
Pig	mandible		1			1
Deer family	radius				1	1
Otter	2 <sup>nd</sup> phalanx	1				1
Small mammal	skull				1	1
Total QC1		1	2		2	5
Bird						
Unidentified bird	tarsometatarsus					
Total QC1		1	2		2	5
Fish						
<b>Saithe</b> vertebrae	articular cleithrum opercular preopercular premaxilla av2 av3 cv1 cv2		1	1	1 1 1 1 2 6 1	1 1 1 1 1 2 6 2 1
Pollack	premaxilla				1	1
Saithe/Pollack vertebrae	basioccipital parasphenoid av2				1 1 2	1 1 2
Cod/Saithe/Pollack vertebrae	av1 cv1 cv2				1 1 1	1 1 1
Cod family vertebrae	dentary hyomandibular av3 cv cv1			2	1 1 1 3	2 1 1 1 3

Salmon family vertebrae	cv					2	4	4
Sea bream family								
vertebrae	av						1	1
	cv						1	1
Gurnard family	dentary						1	1
Unidentified fish vertebrae	V			·	2			2
Total QC1			3	9	9		12	
Total QC2		1		,	26	2	29	1

Table 17.5 SFS17 test pit 1 mammal, bird and fish QC1 and QC2 element representation

Taxon	Element	01	02	03	04	Total
Mammal						
Sheep	femur		1			1
	humerus		1	1		2
	1 <sup>st</sup> phalanx		2			2
	3 <sup>rd</sup> phalanx		1			1
	radius		1	2		3
Sheep/Goat	astragalus			1		1
<b>F</b> ,	humerus	1				1
	radius	1				1
	Tadius	1				1
Pig	mandible		1			1
	scapula			1		1
Cow	femur			1		1
	humerus		1			1
	mandible	1	1			2
Red deer	astralagus		1			1
1104 4001	metapodial		1			1
	metatarsal	1	1	1		3
	1 <sup>st</sup> phalanx	1	1	•		2
Deer family	actrologue		1			1
Deer family	astralagus mandible					
			1			1
	2 <sup>nd</sup> phalanx		1			1
	3 <sup>rd</sup> phalanx		1			1
Seal sp.	metapodial	1				1
_	3 <sup>rd</sup> phalanx		1			1
	tibia			1		1
Otter	2 <sup>nd</sup> phalanx		1			1
Watervole	mandible	1	3			4
watervoie	mandible	1	3			4
Vole	mandible		2			2
Rat sp.	mandible		1			1
Small mammal	femur		1			1
	humerus		4			4
	mandible		1			1
	skull		1			1
	tibia		1	1		2
Medium mammal 2	humerus			1		1

Medium mammal 1	metapodial			1	1
	metatarsal		1		1
	1 <sup>st</sup> phalanx		2		2
	2 <sup>nd</sup> phalanx		1		1
Large mammal	femur		1		1
	metatarsal			1	1
	mandible		1		1
	phalanx		1		1
	scapula		1		1
Unidentified mammal	metatarsal			1	1
	phalanx	1			1
	scapula	1		1	2
	_				
T 11001		0	4.1	1.4	<i>-</i> 1
Total QC1	-	9	41	14	64
		9	41	14	64
Total QC1		9	41	14	64
Bird			41		
	carpometacarpu		41	14	64
Bird Razorbill/Guillemot	carpometacarpu	18	41	1	1
Bird		18	41		
Bird  Razorbill/Guillemot  Woodcock	carpometacarpu	18	1	1	1
Bird Razorbill/Guillemot	carpometacarpu tarsometatarsus	ls		1 1	1
Bird  Razorbill/Guillemot  Woodcock	carpometacarpu tarsometatarsus humerus	ls		1 1 1	1 1 2
Bird  Razorbill/Guillemot  Woodcock	carpometacarpu tarsometatarsus humerus tarsometatarsus	ls		1 1 1 2	1 1 2 2
Bird  Razorbill/Guillemot  Woodcock	carpometacarpu tarsometatarsus humerus tarsometatarsus	ls		1 1 1 2	1 1 2 2

Table 17.6 SFS17 test pit 2 QC1 element distribution for mammal and bird

Taxon	Element	01	02	03	04	Total
Fish						
Saithe	articular	2	5			7
	basioccipital		7			7
	ceratohyal		3			3
	cleithrum	1	2			3
	dentary	1	6			7
	hyomandibular		8			8
	infrapharygeal		1			1
	maxilla		1			1
	opercular		6			6
	palatine		2			2
	preopercular		2			2
	posttemporal		4			4
	premaxilla	1	3			4
	quadrate	1	3			4
	supracleithrum		1			1
	vomer		1			1
vertebra <b>e</b>	fv	3	5			8
	av		3			3
	av1	14	57			71
	av2	10	46			56
	av3	28	137			165
	cv	1	2			3
	cv1	40	198			238
	cv2	15	95			110
Pollack						
vertebrae			1			1
	av3		11			11
	cv1		3			3
Saithe/Pollack	articular	1	1			2
	basioccipital	1	3			4
	dentary		6			6
	hyomandibular		3			3
	maxilla	1				1
	opercular	1	2			3
	preopercular		1			1
	posttemporal		2			2
	premaxilla		3			3
vertebrae	av1	9	7			16
	av2	8	15			23
	av3	15	16			31
	cv1	2	4			6
	cv2		2			2
	fv	1	3			4
	I					

Cod				
vertebrae	av1		1	1
	av3		1	1
	cv1		1	1
	cv2		2	2
Cod/Saithe/Pollack	articular		3	3
	basioccipital		2	2
	ceratohyal		1	1
	cleithrum	1	2	3
	dentary		2	2
	maxilla		3	3
	opercular		1	1
	parasphenoid		1	1
	preopercular		2	2
	posttemporal		4	4
	premaxilla		1	1
	supracleithrum		1	1
vertebrae	av	1	12	13
	av1	3	21	24
	av2	1	14	15
	av3	13	51	64
	cv		14	14
	cv1	10	59	69
	cv2	14	33	47
	fv		4	4
**				
Haddock	dentary		1	1
Haddock?	cleithrum		1	1
naudock.	Cicianum		1	1
Ling				
vertebrae	cv1		1	1
Rockling sp.				
vertebrae	av1		1	1
Atlantic herring				
vertebrae	av	2	14	16
	cv	3	12	15
	fv	1		1
Atlantic mackerel				
vertebrae	cv		1	1
Conger eel				
vertebrae	av		2	2
	V		2	2

Cod family	articular	1	6	7
•	ceratohyal		2	2
	cleithrum		1	1
	dentary		2	2
	hyomandibular		5	5
	maxilla		2	2
	opercular		2	2
	parasphenoid	2	2	4
	posttemporal		3	3
	quadrate		1	1
	supracleithrum		1	1
	scapula		1	1
vertebrae	av	4	35	39
	av1	5	17	22
	av2	4	10	14
	av3	11	21	32
	cv	6	21	27
	cv1	26	32	58
	cv2	11	29	40
	fv	1	9	10
	v	32	25	57
Wrasse family	infrapharyngeal	1	4	5
vvi asse family	vomer	1	1	1
vertebrae	av		3	3
verteorae			3	3
	cv		3	3
Salmon family				
vertebrae	av		1	1
	cv		2	2
<b>Bullhead family</b>				
vertebrae	v	1		1
Unidentified fish	articular		1	1
vertebrae		42	1	42
vertebrae	V	42		42
Total QC1		15	135	150
Total QC2		337	1059	1396
	I			20,0

Table 17.7 SFS17 test pit 2 QC1 and QC2 element distribution for fish

Bone ID	Test pit	Context	Taxon	Element	Criteria
SFS17- 7918	TP1	02	unidentified bird	tarsometatarsus	distal epiphysis unfused, juvenile cortex
SFS17- 7923	TP1	04	deer family	radius	distal epiphysis unfused, juvenile cortex
SFS17- 7903	TP2	01	red deer	1 <sup>st</sup> phalanx	juvenile cortex
SFS17- 8533	TP2	01	seal sp.	metapodial	distal epiphysis fusing
SFS17- 8534	TP2	01	unidentified mammal	phalanx	proximal and distal epiphysis fusing
SFS17- 8548	TP2	02	small mammal	humerus	distal epiphysis unfused
SFS17- 8549 SFS17-	TP2	02	small mammal	femur	distal epiphysis unfused
7963 SFS17-	TP2	02	medium mammal 1	1 <sup>st</sup> phalanx	proximal epiphysis unfused
7964 SFS17-	TP2	02	medium mammal 1	2 <sup>nd</sup> phalanx	proximal epiphysis unfused proximal epiphysis fusing,
7965 SFS17-	TP2	02	medium mammal 1	3 <sup>rd</sup> phalanx	juvenile cortex
7957 SFS17-	TP2	02	deer family	2 <sup>nd</sup> phalanx	proximal epiphysis fusing
7951 SFS17-	TP2	02	sheep	femur	proximal epiphysis unfused
7940 SFS17-	TP2	02	large mammal	phalanx	juvenile cortex
7895 SFS17-	TP2	03	small mammal	tibia	proximal epiphysis unfused
7874 SFS17-	TP2	03	seal sp.	tibia	proximal epiphysis fusing distal epiphysis unfused,
7870 SFS17-	TP2	03	large mammal	metatarsal	juvenile cortex distal epiphysis unfused,
7871 SFS17-	TP2	03	unidentified mammal	scapula	juvenile cortex
7872	TP2	03	cow	femur	distal epiphysis unfused

Table 17.8 QC1 elements pre-adult bird and mammal bone from SFS17 test pit 1 and test pit 2

Taxon	Size category	01	02	03	04	Total
Test pit 1						
Saithe	large medium small			1	1 3	1 3 1
Pollack	large				1	1
Saithe/Pollack	large				2	2
Cod family	medium			2	1	3
Gurnard family	large				1	1
Total test pit 1				3	9	12
Test pit 2						
Saithe	large medium small tiny	6	1 41 12 1			1 47 12 1
Saithe/Pollack	large medium small	1 3	19 2			1 22 2
Cod/Saithe/Pollack	large medium small	1	2 16 4			2 17 4
Haddock	medium		1			1
Haddock?	medium		1			1
Cod family	large medium small tiny	3	2 20 5 1			2 23 5 1
Wrasse family	large medium	1	1 4			1 5
Unidentified fish	medium		1			1
Total test pit 2		15	134			149

Table 17.9 Size of QC1 elements by species and context for SFS17 test pit 1 and test pit 2 (see Appendix B for definitions of the York System size categories)

### SFS 10 data tables

York system	Description	TP	TP fish	S. pit	S. pit fish
texture		mammal		mammal	
Excellent	Majority of surface fresh or even	1			
	slightly glossy; very localised flaky				
	or powdery patches				
Good	Lacks fresh appearance but solid;	3			2
	very localised flaky or powdery				
	patches				
Fair	Surface solid in some places, but	1	2		8
	flaky or powdery on up to 49% of				
	specimen				
Poor	Surface flaky or powdery over 50%	1	1		
	of specimen				
Total		6	3		10

Table 10.1 Texture of QC1 elements from SFS10 test pit and shovel pit (all contexts)

Taxon	01	02	03	04	Test pit total NISP	Shovel pit NISP
Mammal						
Sheep Cow Red deer Deer family Medium mammal 1 Small mammal Total QC1 Total QC0 and QC4	1 1 29	2 1 1 4 27	1 1 2 34	12	3 2 1 1 7 102	2 1 1 4 166
Total mammal	30	31	36	12	109	170
Fish						
Cod Cod/Saithe/Pollack Cod family Atlantic herring Wrasse family Plaice family Unidentified fish	1		1	1	1 1 1	3 2 1 1 3 1
Total QC1 and QC2	1		1	1	3	12
Total QC0 and QC4	1		12	1	14	23
Total fish	2		13	2	17	35

Table 10. 2 Number of identified specimens (NISP) from SFS10 test pit and shovel pit

Taxon	Element	01	02	03	04	shovel pit	Total
Mammal							
Sheep	2 <sup>nd</sup> phalanx scapula					1 1	1 1
Cow	mandible 2 <sup>nd</sup> phalanx radius		1	1			1 1 1
Red deer	calcaneum mandible		1	1			1 1
Deer family	humerus					1	1
Medium mammal 1	scapula phalanx	1				1	1 1
Small mammal	humerus		1				1
Total QC1		1	4	2		4	11
Fish							
Cod	articular dentary posttemporal			1		1 1 1	2 1 1
Cod/Saithe/Pollack	ceratohyal posttemporal opercular				1	1	1 1 1
Cod family	articular	1				1	2
Atlantic herring vertebrae	av					1	1
Wrasse family	cleithrum hyomandibular					2	2 1
Plaice family vertebrae	av					1	1
Unidentified fish	articular					1	1
Total QC1 Total QC2		1		1	1	10 2	13 2

Table 10.3 SFS10 test pit and shovel pit mammal and fish QC1 and QC2 element representation

<b>Bone ID</b>	Provenance	Taxon	Element	Criteria
SFS10- 7834	test pit context 01	scapula	medium mammal 1	juvenile cortex
SFS10- 7865	shovel pit2	scapula	sheep	distal epiphysis unfused, juvenile cortex
SFS10- 7863	shovel pit2	phalanx	medium mammal 1	distal epiphysis unfused, juvenile cortex
SFS10- 7861	shovel pit2	humerus	deer family	distal epiphysis unfused, juvenile cortex

Table 10.4 Pre-adult mammal QC1 elements juvenile from SFS10 test pit and shovel pit

Taxon	Size category	01	02	03	04	Test pit total	Shovel pit
Cod	extra large			1		1	
	large						1
	medium						1
	small						1
Cod/Saithe/Pollack	large						1
	medium						1
	small				1	1	
Cod family	large	1				1	
	medium						1
Wrasse family	medium						3
Total		1		1	1	3	9

Table 10.5 Size of QC1 elements by species and context for SFS10 test pit and shovel pit (see Appendix B for definitions of the York System size categories)

### SFS 171 data tables

York system	Description	mammal	bird	fish
texture				
Excellent	Majority of surface fresh or even slightly	2		
	glossy; very localised flaky or powdery			
	patches			
Good	Lacks fresh appearance but solid; very	1		2
	localised flaky or powdery patches			
Fair	Surface solid in some places, but flaky or			16
	powdery on up to 49% of specimen			
Poor	Surface flaky or powdery over 50% of			1
	specimen			
Total		3		19

Table 171.1 Texture of QC1 elements from SFS171

Taxon	Total
Mammal	
Field vole	3
Total QC1	3
Total QC0	25
Total mammal	28
Total bird (QC0)	1
Fish	
Cod	1
Saithe	2
Haddock	17
Cod family	8
Conger eel	1
Plaice family	2
Total QC1 and QC2	32
Total QC0 and QC4	39
Total fish	71
Total NISP	100

Table 171.2 Number of identified specimens (NISP) from SFS171

Taxon	Element	Total
Mammal		
Field vole	mandible	2
	skull	1
Total QC1		3
Fish		
Cod vertebrae	uv	1
Saithe	hyomandibular premaxilla	1
Haddock	articular cleithrum dentary maxilla opercular posttemporal quadrate	1 1 1 1 5 1
vertebrae	av1 cv1 cv2	1 2 3
Cod family vertebrae	cleithrum hyomandibular maxilla opercular cv2	2 1 1 2
, 61066146	v	1
Conger eel vertebrae	av	1
Plaice family vertebrae	av cv	1 1
Unidentified vertebrae	v	1
Total QC1 Total QC2		19 13

Table 171.3 SFS171 mammal and fish QC1 and QC2 element representation

Taxon	Size category	Total
Saithe	extra large large	1 1
Haddock	large medium	1 10
Cod family	medium	6
Total		19

Table 171.4 Size of QC1 elements by species SFS171 (see Appendix B for definitions of the York System size categories)

### Bone modification, butchery evidence and metrical data (all sites)

Bone ID	Provenance	Taxon	Element	Modification
SFS17-7879	TP2/03	large mammal	rib	carnivore gnawing
SFS17-7937	TP2/02	cow	mandible	carnivore gnawing
SFS17-8015	TP2/02	cod family	first vertebra	crushed
SFS17-8052	TP2/02	cod family	caudal vertebra	crushed
SFS17-8053	TP2/02	cod family	caudal vertebra	crushed
SFS10-7824	TP1/01	unidentified mammal	unidentified	root etching
SFS10-7829	TP1/01	unidentified mammal	unidentified	carnivore gnawing
SFS10-7831	TP1/01	unidentified mammal	unidentified	root etching
SFS10-7832	TP1/01	unidentified mammal	unidentified	root etching

Table x.1 Bone modification from all sites

<b>Bone ID</b>	Provenance	Taxon	Element	Butchery	Area	Notes
SFS10-						
7833	TP1/01	Mammal	Unidentified	cut		
SFS10-						
7830	TP1/01	Mammal	Unidentified	chop		
SFS10-						
7841	TP1/02	Cattle	Radius	chop	15	
						medio-lateral fine cut
SFS17-						mark on plantar surface
8567	TP2/01	Otter	Phalanx 2	cut	tp	in middle of shaft
						6 fine cut marks
						extending medio-
						laterally above distal
						articulation on dorsal
SFS17-						suface. Consistent with
8567	TP2/01	Otter	Phalanx 2	cut	tp	skinning.
						cut mark on dorsal
						surface of shaft just
SFS17-						underneath proximal
7907	TP2/01	Red deer	Metatarsal	cut	tp	articulation
SFS17-	FFD2 (0.1	D 11		_		cut on proximal surface
7907	TP2/01	Red deer	Metatarsal	cut	fp	of proximal articulation
SFS17-	FFDQ /0.1	3.6	77 . 1			
7900	TP2/01	Mammal	Vertebra	chop	sp	1.0
						4 fine roughly parallel
						cut marks extending
						medio-laterally on dorsal
SFS17-						surface just above the distal articulation.
SFS17- 8556	TP2/02	Otter	Phalanx 2	cut	tn	Consistent w
SFS17-	172/02	Ollei	riiaiaiix 2	cut	tp	small cut mark above
5F517- 7948	TP2/02	Red deer	Metapodial	cut	tn	distal condyle
			•		tp	•
SFS17-	TP2/02	Cattle	Humerus	chop	tp	chop off of most distal

7977						part of distal condyle
SFS17-						4 cut marks on ventral
7953	TP2/02	Sheep	Humerus	cut	tp	surface (opp of dorsal)
SFS17-						2 fine cut marks across
7892	TP2/03	Sheep/goat	Astragalus	cut	34	the dorsal surface
						series of 7 roughly
						parallel medio-laterally
SFS17-						cut marks on side of
7880	TP2/03	Sheep	Radius	cut	tp	shaft
SFS17-						2 parallel cut marks just
7871	TP2/03	Mammal	Scapula	cut		below articular facet

Table x.2 Butchery marks from all sites (tp = transverse plane, sp = sagittal plane, fp = frontal plane)

Element	Taxon	Bone ID	Provenance	Measu	rements			
astragalus				BFd	Bd	Dl	GB	GH
	Red deer	SFS17-7939	SFS17-TP2/02	32.3	30.3	33.1	51.7	48
	Sheep/goat	SFS17-7892	SFS17-TP2/03	16.1				
calcaneum				C	C+D			
	Red deer	SFS10-7847	SFS10-03	17.3	38.9			
humerus				вт	НТ			
	Sheep	SFS17-7869	SFS17-TP2/03	25.4	16.2			
		SFS17-7953	SFS17-TP2/02	26.3				
metatarsal				GL	SD			
	Red deer	SFS17-7868	SFS17-TP2/03	33.8				
		SFS17-7931	SFS17-TP2/02	31.7				
radius				Вр	BFp			
	Sheep	SFS17-7873	SFS17-TP2/03	26.1				
	_	SFS17-7954	SFS17-TP2/02	29				
tibia				F				
	Seal sp.	SFS17-7874	SFS17-TP2/03	95.48				
tarsometatarsus				GL	SC	Вр	Bd	
3 3 3 3 3 3 3 3 3 3 3 3 3 3 3 3 3 3 3	Woodcock	SFS17-7984	SFS17-TP2/02	37.4	2.88	7.14	7.27	

Table x.3 Mammal and bird metrical data from all sites (QC1 elements) all follow York system protocol (and references therein) except the seal measurement which follows Ericson and Storå (1999)

Taxon	Element	Provenance	Bone ID	M1	M2	M3
Saithe						
	Basioccipital	SFS17-TP2/02	SFS17-8174	3.54	5.03	
		SFS17-TP2/02	SFS17-8175	3.88	5.4	
		SFS17-TP2/02	SFS17-8176	3.76	4.96	
		SFS17-TP2/02	SFS17-8177	2.93	4.17	
		SFS17-TP2/02	SFS17-8178	4.01	6.04	
		SFS17-TP2/02	SFS17-8179	3.62	5.54	
		SFS17-TP2/02	SFS17-8237	3.05	4.06	
	Dentary	SFS17-TP2/02	SFS17-8197		3.19	
		SFS17-TP2/02	SFS17-8198	4.22	4.38	
		SFS17-TP2/02	SFS17-8257	3.2	3.22	
		SFS17-TP2/02	SFS17-8258	3	2.93	
		SFS17-TP2/02	SFS17-8259		3.37	
		SFS17-TP2/02	SFS17-8262		2.96	
		SFS17TP2/-01	SFS17-8354	3.55	3.6	
	Opercular	SFS17-TP2/02	SFS17-8205	4.98		
		SFS17-TP2/02	SFS17-8206	3.83		
		SFS17-TP2/02	SFS17-8207	3.75		
		SFS17-TP2/02	SFS17-8208	3.33		
		SFS17-TP2/02	SFS17-8209	4.3		
		SFS17-TP2/02	SFS17-8210	4.02		
		SFS17-TP1/04	SFS17-8417	3.18		
	Otolith	SFS17-TP2/02	SFS17-8402	14.14	5.61	
		SFS17-TP2/02	SFS17-8404	9.49	3.78	
	Premaxilla	SFS17-TP2/02	SFS17-8165	4.38	6.59	4.28
		SFS17-TP2/02	SFS17-8166	3.84	4.9	4.09
		SFS17-TP2/01	SFS17-8353	4.67		
		SFS17-TP1/03	SFS17-8460	3.37		
	Quadrate	SFS17-TP2/02	SFS17-8181	3.8		
		SFS17-TP2/02	SFS17-8182	3.7		
		SFS17-TP2/02	SFS17-8245	3.74		
		SFS17-TP2/01	SFS17-8360	4.87		
Saithe/Pollack						
Surfic, I office	Basioccipital	SFS17-TP2/02	SFS17-8170			
	Busioccipitui	SFS17-TP2/02	SFS17-8171	3.54	4.55	
		SFS17-TP2/02	SFS17-8172	4.46	4.6	
		SFS17-TP1/04	SFS17-8447	4.64	4.0	
	Dentary	SFS17-TP2/02	SFS17-8196	7.04		
	Donary	SFS17-TP2/02	SFS17-8199	3.64	3.33	
		SFS17-TP2/02	SFS17-8200	3.04	3.41	
		SFS17-TP2/02	SFS17-8200	3.16	3.71	
		SFS17-TP2/02 SFS17-TP2/02	SFS17-8260	3.48		
		SFS17-TP2/02 SFS17-TP2/02	SFS17-8263	3.40	1.8	
	Opercular	SFS17-TP2/02 SFS17-TP2/02	SFS17-8203		1.0	

		SFS17-TP2/02	SFS17-8204	3.33	
		SFS17-TP2/01	SFS17-8358	5.11	
	Otolith	SFS17-TP2/02	SFS17-8401	13.94	5.51
		SFS17-TP2/02	SFS17-8403	12.94	5.48
	Premaxilla	SFS17-TP2/02	SFS17-8163	6.12	
		SFS17-TP2/02	SFS17-8409	4.56	
Pollack					
Tonack	Premaxilla	SFS17-TP1/04	SFS17-8444	10.11	
Cod/Saithe/Pollack					
	Basioccipital	SFS17-TP2/02	SFS17-8169		7.43
	Opercular	SFS10-04	SFS10-8468		
		SFS17-TP2/02	SFS17-8202	6.22	
Haddock	Dentary	SFS171-01	SFS171-8498		2.83
Huddock	Bentary	SFS17-TP2/02	SFS17-8411		2.56
	Opercular	SFS171-01	SFS171-8495	5.13	2.50
	opercular.	SFS171-01	SFS171-8496	5.53	
		SFS171-01	SFS171-8517	4.83	
		SFS171-01	SFS171-8519	3.83	
		SFS171-01	SFS171-8520	6.12	
	Quadrate	SFS171-01	SFS171-8506	4.44	
G 15 "		GEG15 ED2/02	GEG15 0440	2.05	2.7.
Cod Family	Dentary	SFS17-TP2/02	SFS17-8410	3.07	2.76
	*** 111 1	SFS17-TP2/03	SFS17-8457		3.33
	Hyomandibular	SFS17-TP2/02	SFS17-8146	1.26	
	Opercular	SFS171-01	SFS171-8518	4.36	
		SFS171-01	SFS171-8521	4.15	
	0. 1.1	SFS17-TP2/02	SFS17-8255	4.04	2.51
	Otolith	SFS17-TP2/02	SFS17-8405	10.00	3.61
		SFS17-TP2/02	SFS17-8406	10.99	3.97
		SFS17-TP1/04	SFS17-8435		3.32

Table x.4 Fish metrical data from all sites (QC1 and QC4 elements) all follow York system protocol (and references therein)

#### Acknowledgements

Analysis was carried out in the Centre for Human Palaeoecology's *fishlab* at the University of York. Thanks go to Terry O'Connor (mammal and bird), James Barrett (fish) and Jen Harland (fish) for their help with identification, and to Jen for database help.

#### References

Ericson, P.G.P. and Storå, J. 1999. A manual to the skeletal measurements of the seal genera Halichoerus and Phoca (Mammalia: Pinnipedia). Department of Vertebrate Zoology, Swedish Museum of Natural History. Stockholm. Stencil.

Finlayson, Hardy and Wickham-Jones, 1999. *Scotland's First Settlers 1999*. Data Structure Report

Hardy, K and Wickham-Jones, C.R. 2002. Scotland's First Settlers, Project Work and Sea Loch Survey 2002. Data Structure Report.

Harland, J. F., J. H. Barrett, J. Carrott, K. Dobney, and D. Jaques. 2003. The York System: An integrated zooarchaeological database for research and teaching. *Internet Archaeology* 13: http://intarch.ac.uk/journal/issue13/harland\_index.html.

Whitehead, P. J. P., M. L. Bauchot, J. C. Hureau, J. Nielsen, and E. Tortonese. Editors. 1986. *Fishes of the North-eastern Atlantic and the Mediterranean Volume 3*. Paris: United Nations Educational, Scientific and Cultural Organization.

## Appendices

## A. Latin names for taxa mentioned in the text

Common name	Taxon		
Cow	Bos taurus		
Sheep	Ovis aries		
Sheep/goat	Ovis aries/ Capra hircus		
Pig	Sus domesticus		
Red deer	Cervus elaphus		
Deer family	Cervidae		
Dog	Canis familiaris		
Seal sp.	Phocidae		
Otter	Lutra lutra		
Watervole	Arvicola terrestris		
Field vole	Microtus agrestis		
Vole sp.	Microtine		
Rat sp.	Rattus sp.		
Small mammal	rat, mouse and similar		
Medium mammal 2	dog, cat, mustelid and similar		
Medium mammal 1	sheep, pig and similar		
Large mammal	deer, cow and similar		
Woodcock	Scolopax rusticola		
Razorbill/guillemot	Alca torda/ Uria aalge		
	-		
Toad sp.	Bufo sp.		
Cod	Gadus morhua		
Saithe	Pollachius virens		
Pollack	Pollachius pollachius		
Saithe/Pollack	Pollachius		
Cod/Saithe/Pollack	Gadus/Pollachius		
Ling	Molva molva		
Rockling sp.	Ciliata/Gaidropsarus		
Cod family	Gadidae		
Conger eel	Conger conger		
Haddock	Merlangus aeglefinus		
Plaice	Pleuronectes platessa		
Atlantic herring	Clupea harengus		
Atlantic mackerel	Scomber scombrus		
Wrasse family	Labridae		
Salmon family	Salmonidae		
Sea scorpion family	Cottidae		
Plaice family	Pleuronectidae		
Sea bream family	Sparidae		
Gurnard family	Triglidae		

## B. York system size categories used in the text

York system size category	Estimated length of fish		
Tiny	<150mm		
Small	151-300mm		
Medium	301-500mm		
Large	501-800mm		
Very Large	801-1000mm		

# C. Diagnostic element and quantification codes used for fish

Element	Element code	Quantification code
articular	a	1
basioccipital	bo	1
ceratohyal	ch	1
cleithrum	cl	1
dentary	d	1
hyomandibular	hy	1
infrapharyngeal	iph	1
maxilla	mx	1
opercular	0	1
palatine	pa	1
parasphenoid	par	1
preopercular	po	1
posttemporal	pt	1
premaxilla	px	1
supercleithrum	scl	1
scapula	scp	1
quadrate	qd	1
vomer	vo	1
abdominal vertebra	av	2
abdominal vertebra group 1	av1	2
abdominal vertebra group 2	av2	2
abdominal vertebra group 3	av3	2
caudal vertebra	cv	2
caudal vertebra group 1	cv1	2
caudal vertebra group 2	cv2	2 2 2 2 2 2 2 2 2
penultimate vertebra	puv	2
ultimate vertebra	uv	
vertebra	v	2